## Leading with Outcomes?

**Celine McStravick** – Director, NCB Friday 27 October 2017



## **About NCB**

Using evidence to improve outcomes for children, families and communities

POLICY | PROOF | PARTNERSHIP | PRACTICE | PARTICIPATION



### What is OBA?

# ...a disciplined way of thinking, taking action and demonstrating impact



### What is OBA?



How to Produce Measurable Improvements for Customers and Communities

#### **Mark Friedman**



## **OBA in Northern Ireland**





Belfast Health and Social Care Trust

caring supporting improving together



Comhairle Ceantair Lár Uladh **Mid Ulster** District Council

0

**MPROVING LIVES - SAFER COMMUNITIES** 









DRAFT PROGRAMME FOR GOVERNMENT FRAMEWORK

















## Outcomes & Impact 2016







## Outcomes & Impact 2016

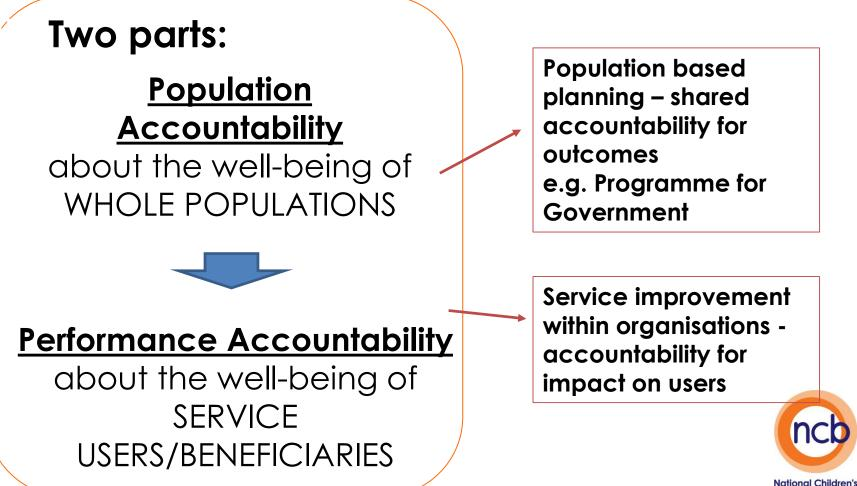








## What is OBA?



Bureau

### **Programme for Government** 2016-2021

OUTCOMES	INDICATORS
We prosper through a STRONG, COMPETITIVE regionally balanced economy	<ul> <li>Private sector NICEI</li> <li>External sales</li> <li>Rate of innovation activity (% of companies engaging in innovation activity)</li> <li>Employment rate by council area</li> <li>% change in energy security of supply margin</li> </ul>
We live and work sustainably – protecting the environment	<ul> <li>% all journeys which are made by walking/cycling/public transport</li> <li>Greenhouse gas emissions</li> <li>% household waste that is reused, recycled or composted</li> <li>Annual mean nitrogen dioxide concentration at monitored urban roadside locations</li> <li>% water bodies at 'good' status</li> <li>Biodiversity</li> </ul>
We have a MORE EQUAL SOCIETY	<ul> <li>Gap between highest and lowest deprivation quintile in healthy life expectancy at birth</li> <li>Gap between % non-FSME school leavers and % FSME school leavers achieving at Level 2 or above including English &amp; Maths</li> <li>% population living in absolute and relative poverty (before housing costs)</li> <li>Employment rate of 16-64 year olds by deprivation quintile</li> <li>Economic inactivity rate excluding students</li> <li>Employment rate by council area</li> </ul>

Employment rate by council area ٠

## Programme for Government 2016-2021





## Programme for Government 2016-2021

08

- % population with GHQ12 scores ≥4 (signifying possible mental health problem)
  - Number of adults receiving personal care at home or self directed support for personal care as a % of the total number of adults needing care
- % care leavers who, aged 19, were in education, training or employment
- % population living in absolute and relative poverty (before housing costs)
- Average life satisfaction score of people with disabilities
- Number of households in housing stress

We are a shared society that respects diversity

WE CARE FOR

**HELP THOSE** 

IN NEED

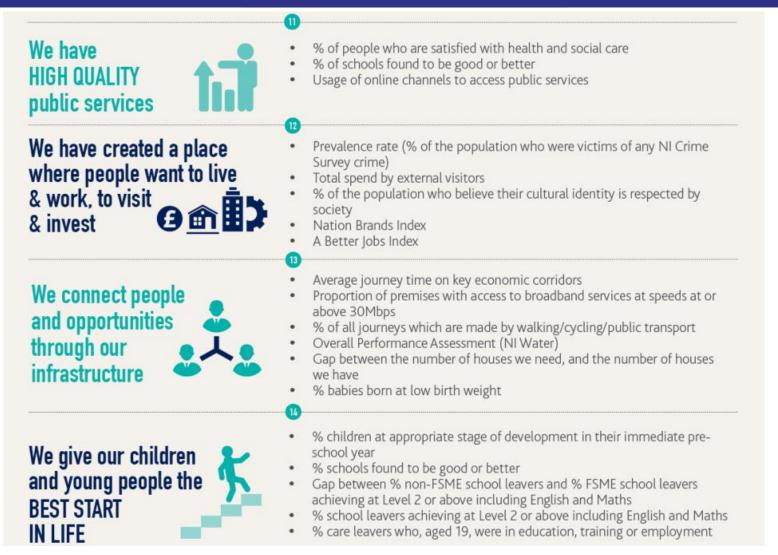
**OTHERS AND WE** 



WE ARE A CONFIDENT, WELCOMING, OUTWARD-LOOKING SOCIETY

- A Respect Index
- % who think all leisure centres, parks, libraries and shopping centres in their areas are "shared and open" to both Protestants and Catholics
- % of the population who believe their cultural identity is respected by society
- Average life satisfaction score of people with disabilities
- A Respect Index
- Self-efficacy
- Total spend by external visitors
- % of the population who believe their cultural identity is respected by society
- Nation Brands Index

## Programme for Government 2016-2021





All people in Newry, Mourne and Down ...

get a good start in life and fulfil their lifelong potential	enjoy good health and wellbeing	benefit from prosperous communities	benefit from a clean, quality and sustainable environment	live in respectful, safe and vibrant communities
Level of Early Years Support	Level of Life Expectancy	Level of Jobs and Earnings	Level of Sustainable Energy	Level of Social Connections
Level of Educational Wellbeing	Level of Work Life Balance	Level of Income and Weatth	Level of Quality Housing	Level of Social Capital
Level of Quality of School Life	Level of Preventable Death	Level of Economic Investment	Level of Quality Living Environment	Level of Civic Participation
Level of Connectivity Level of Lifelong Learning	Level of Health Status	Level of Tourism Revenue	Level of Rich, Diverse, Natural Environment	Level of Personal Safety and Crime Rate

from – **Living Well Together:** A Community Plan for Newry, Mourne and Down to 2030



### **Key OBA definitions**

### 3. PERFORMANCE MEASURES

## A measure to evaluate how well a programme, agency or service system is working

#### **Three questions**

- How much did we do? (quantity)
- How well did we do it? (quality)
- Is anyone better off as a result? (quantity and quality of effect or service user outcomes)

Performance measures tell us how well service providers are working as opposed to the impact on whole populations



### **Key OBA definitions**

#### From ends to means... From talk to action

#### <u>OUTCOMES</u>

" A condition of well-being for children, adults, families or communities"

#### **INDICATORS**

"A measure which helps quantify the achievement of an outcome"



MEANS

ENDS

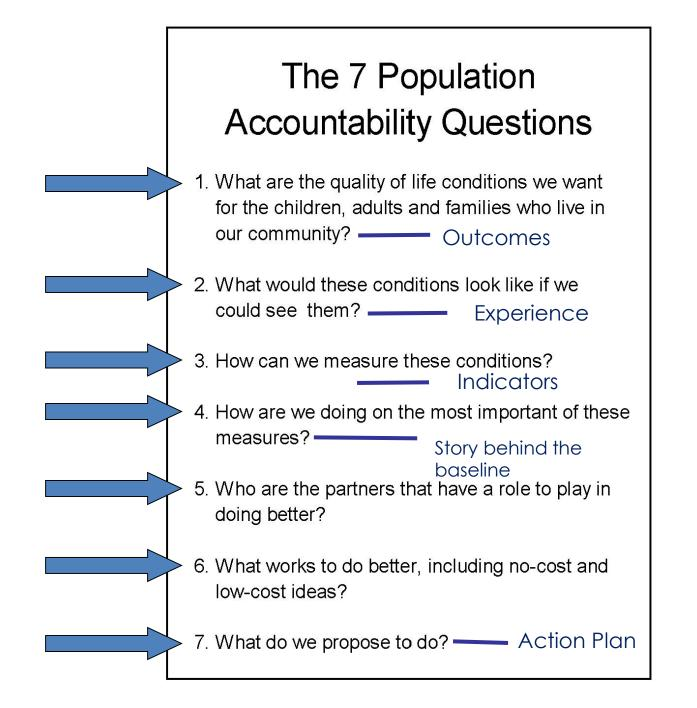


PERFORMANCE MEASURES

"A measure of how well a programme, agency or service is working"

ccountability

Performance





# Leadership - Embedding the process - Turning the Curve

POPULATION	People in NI
OUTCOME	"Enjoy long, healthy, active lives"
EXPERIENCE	What would this outcome look like if we could see it, hear it, feel it?
INDICATORS & BASELINE	<ul> <li>For example</li> <li>1. % babies born at low birth weight</li> <li>2. % people with mental health problems</li> <li>3. Preventable mortality</li> </ul>
STORY Behind the baselines	<ul> <li>The causes, the forces at work Data development</li> <li>What's driving the baseline Agenda (Pt 1)</li> </ul>
PARTNERS With a role to play	<ul> <li>Public, Private and Voluntary Sector</li> <li>Community groups</li> <li>Residents</li> </ul>
WHAT WORKS	What would it take to turn the curve?     Data development     Best practice     Best hunches
<b>ACTION PLAN</b>	• What do we propose to do, how and by Nation B



## So, what's our role as leaders?

- Behavioural change?
- Collaborative working outside of comfort zones
- Clear lines of accountability contribution not cause and effect
- Transparent reporting on progress: progress = impact
- Data used to inspire improvement not punish
- Continuous and long-term focus



## Challenges

- The theory behind OBA is simple and straightforward and this leads people to believe that implementation is similar, but it's not!
- Population accountability must be driven by availability of timely and quality data.
- Challenges for performance accountability include:
  - Keeping performance measures simple
  - Focusing on a small number of performance measures
  - Measure what we value!



## Challenges

- Data collected must actually be used to improve performance, not just collected and reported!
- OBA is a new way of working, focused on transparency and accountability. Ensuring staff are trained up in the approach is essential, as in ongoing support to help them use it.



## Challenges

- Ensuring continual buy-in from stakeholders—this process is different from others in terms of its focus on collaboration and partnership working
- This is not a one-off activity, it is continuous and it involves investing a lot of people's time and efforts, therefore it's important people stay the course



## Are You?

- Keeping outcomes in mind?
- Using data to measure (indicators)
- Embedding the process (7 questions)
- Working with and for beneficiaries?
- Asking "is anyone better off?"
- Using impact to inform the way ahead?





### Building capacity in your team?



## Thank You!

For more information...

Celine McStravick National Children's Bureau The NICVA Building 61 Duncairn Gardens Belfast BT15 2GB

cmcstravick@ncb.org.uk Tel: 028 9087 5006 <u>www.ncb.org.uk/northernireland</u> () @ncb\_ni\_tweets \_\_\_\_\_

